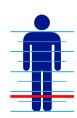


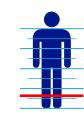
### Jefferson County

**CAPC** of Jefferson County, Inc.

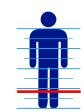
www.capcjc.org

Race & **Poverty** 





**African American** 



Hispanic/Latino

16.0% (15,930)

13.5% (657)

518 Davidson Street Watertown, NY 13601 315.782.4900

#### **County Population:** 119,580

Population for whom poverty status is determined:

Overall

113,085

Population Under 18 29,482

Population 25 & Over

70,931

Population over 65 13,124

#### **Living In Poverty**

**Individuals** 

16.3% 18,392

Children (Under 18)

24.3% 7,155

Adults 25+

12.5% 8,883

Senior Citizens 65+

6.0% 786

White

19.6% (1,351)



## **Education** & Poverty

Adult Population 25+ - 70,931



#### **Educational Attainment**

**No Degree** 

11.0% (7,824) Total

33.3% (2,604) **Living in Poverty**  **High School** 

35.0% (24,835) Total

14.2% (3,523) **Living in Poverty**  **Associate** 

34.4% (24,373) Total

9.2% (2,241) **Living in Poverty**  **Bachelors or Higher** 

19.6% (13,899) Total

3.7% (515) **Living in Poverty** 



### Employment & Poverty

Unemployment Rate December 2014

Median Income

\$31,874

**Median Income** w/High School Diploma \$26,320

**Living Wage for** 1 Adult, 1 Child Household \$20.40

**Hourly Wage for** FMR, 2 BR **Apartment** 

\$19.46

# Health



**Employed** 10.9%

Unemployed 38.0%

Free/Reduced **Lunch Program** 

## Gender & Poverty

**High School Diploma** 

Median

**Income** 

\$31,919



Median **Income** \$20,508

US Poverty Rate: 15.9% • NYS Poverty Rate: 15.9%

Of Those Families with **Female Heads of Household** 

and Children Present

47.5%

**Live in Poverty**